

Compatible with

# Disnep WEATHER

WeatherBug provides the most accurate, hyperlocal weather information on Disney World property, ensuring you stay informed and prepared at every step in every park.

### Know Before<sup>™</sup> with:



Access to realtime, hourly, and 10-day weather forecasts



Explore over 20 free interactive map layers, including future radar



Stay aware with weather alerts wherever you are

See minute by minute lightning proximity with Spark Lightning alerts




Lifestyle Forecasts: Know how the weather will impact your trips, workouts, allergies, chronic pain and much more

### Scan to download the WeatherBug app!



# **App Instructions**

### **STEP 1: Download WeatherBug App** Scan the QR code or search for WeatherBug in app store.





#### STEP 2: Agree to Terms and Grant Permissions

Enable location permission to "Allow all the time" and authorize notifications to receive the most accurate local forecast and critical weather alerts.

#### **STEP 3: Add Walt Disney World Location**

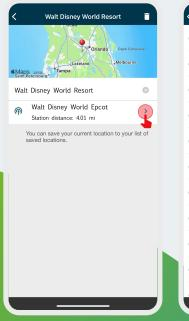
Add Disney World and enable Alerts to receive push notifications for critical weather events. Alerts can be customized in the Alerts tab under WeatherBug settings.

三節 イ Spring Hill, Florida > 企 NOW HOURLY 10 DAY MAPS	<	Q Walt Disney World      Cancel Walt Disney World Resort	< Add Location Sav
	CURRENT LOCATION Summy Summy Summ	Walt Disney World Resort	
Observations Creas Humidity 44% Dev Point Pressure 30.00*			Enabled Walt Disney World Magic Kingdom Station distance: 0.06 mi You can save your current location to your list of saved locations.
DUTDOOR SPORTS WEATHERE > 5 I Moderate Conditions are fair, ensure you have proper apparel and stay hydrated.		qwertyuiop	
IGHTNING Map > Closest strike in the last 30 min 764 miles away No Lightning Nearby.		a s d f g h j k l ↔ z x c v b n m ⊗ 123 space search	
WeatherBug     Get your local     weather on the go.	The Weather Bug Set your social weather on the go.	(e)	

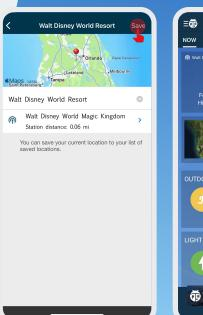
## **App Instructions**

#### STEP 4: Select a Local Weather Station at Disney World

Choose from a range of local weather stations located throughout the Disney World property.



_	
<	Weather Stations
ም	Walt Disney World Magic Kingdom 🗸
ም	The Walt Disney Contemporary Hotel Station distance: 0.47 mi
ም	Walt Disney World NSA Station distance: 1.10 mi
ም	Walt Disney Company Treatment Plant Station distance: 2.81 mi
ም	Walt Disney World DC-6 Station distance: 3.39 mi
ም	Walt Disney World Epcot Station distance: 4.01 mi
ም	RCFD Fire Station 1 Station distance: 4.22 mi
ም	Walt Disney World Studios Station distance: 4.33 mi
ም	OCFR Station # 36 Station distance: 4.35 mi
ም	Walt Disney World Animal Kingdom Station distance: 4.38 mi
@	RCFD Fire Station 4





#### **Features and Benefits**

By selecting the station closest to you and/or having location permissions enabled, you'll have access to the most accurate current conditions and increase the ability to make safety related decisions based on your specific location.